Technical sheet:

MRT 2550 PRIVILEGE PLUS

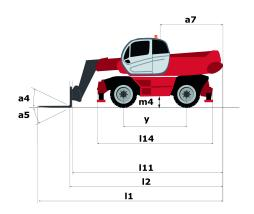


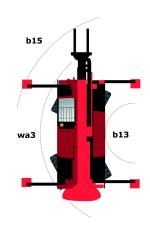


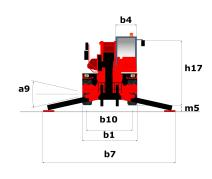
Capacities		Metric	Imperial
Max. capacity	Q	4999 kg	11021 lbs
Max. lifting height	h3	24.7 m	81 ft
Max. Reach	14	21.4 m	70 ft 3 in
Weight and dimensions			
Ground clearance	m4	0.35 m	1 ft 2 in
Wheelbase	у	3.05 m	10 ft
Length to face of forks	12	7.84 m	25 ft 9 in
Length of frame	l14	5.35 m	17 ft 7 in
Overall length (with forks)	I1	7.84 m	25 ft 9 in
Overall width	b1	2.49 m	8 ft 2 in
Overall width with stabilisers extended	b7	5.55 m	18 ft 3 in
Overall height	h17	3.05 m	10 ft
Overall cab width	b4	0.99 m	3 ft 3 in
Tilt-down angle	a5	102 °	102 °
Tilt-up angle	a4	13°	13°
Forks length / width / section	I/e/s	1200 mm x 50 mm x 15 mm	47.244 in x 1.969 in x 0.591 in
Turret rotation		360 °	360 °
Outer frame turning radius	Wa3	5.23 m	17 ft 2 in
Internal turning radius (over tyres)	b13	1.7 m	5 ft 7 in
Overall weight		18900 kg	41667 lbs
Wheels			
Tyres type		Pneumatic	Pneumatic
Steering wheels (front / rear)		2/2	2/2
Drive wheels (front / rear)		2/2	2/2
Stabilisers			
Stabs Type		Telescopic Duplex	Telescopic Duplex
Controls with stabs		Stabs Commands Individual or Simultaneous	Stabs Commands Individual or Simultaneous
Engine			
Engine brand		Mercedes	Mercedes
Engine norm		Stage IV / Tier 4 Final	Stage IV / Tier 4 Final
Engine model		OM 934 E4-5	OM 934 E4-5
I.C. Engine power rating / Power (kW)		156 Hp / 115 kW	156 Hp / 115 kW
Max. torque / Engine rotation		1500 @ 1200 tr/min	1500 @ 1200 tr/min
Number of cylinders - Capacity of cylinders		3400 - 5130 cm ³	3400 - 313.05 in ³
Injection		engine Injection direct	engine Injection direct
Engine cooling system		Water	Water
Number of batteries		2	2
Battery / Batteries capacity		12 V / 120 A	12 V / 120 A
Drawbar pull (Laden)		8700 daN	8700 daN
Transmission			
Transmission type		Hydrostatic	Hydrostatic
Number of gears (forward / reverse)		2/2	2/2
Max. travel speed (may vary according to applicable regulations)		40 km/h	24.9 mph
Parking brake		Automatic Negative Hand-brake	Automatic Negative Hand-brake
Service brake		Hydraulic	Hydraulic
Hydraulics		riyaraane	riyaradiic
Hydraulic pump type		Gear Pump	Gear Pump
Hydraulic flow		115 I/min	115 l/min
Hydraulic Pressure		275 Bar	19 PSI
Tank capacities		2/3 Dai	191 51
Engine oil		225	49.49 qal
Hydraulic oil		225	49.49 gal
Fuel tank		305 l	49.49 gal
Diesel Exhaust fluid (AdBlue® type)		505 i 57 l	12.54 gal
		3/ 1	12,34 yaı
Noise and vibration		27.4.40(4)	77.4 40(4)
Noise at driving position (LpA)		77.4 dB(A)	77.4 dB(A)
Noise to environment (LwA)		107 dB(A)	107 dB(A)
Vibration to whole hand/arm		< 2.50 m/s ²	< 2.50 m/s²
Miscellaneous		21 21	
Controls		2 Joysticks	2 Joysticks

Miscellaneous		
Safety cabin homologation	Cab ROPS - FOPS Level 2	Cab ROPS - FOPS Level 2
Attachment recognition system (E-Reco)	Standard	Standard

Dimensional drawing





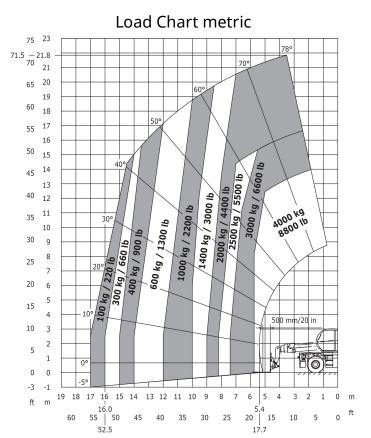


Other data
Overall length (with forks)
Length to face of forks
Length of frame
Wheelbase
Ground clearance
Counterweight offset (turret at 90°)
Tilt-up angle
Tilt-down angle
Overall length at stabilisers
Outer frame turning radius
Outer turning radius (with forks)
Overall width
Overall width with stabilisers extended
Overall cab width
Overall height
Frame Levelling Corrector

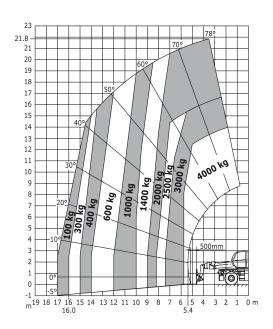
	Metric
l1	7.84 m
12	7.84 m
l14	5.35 m
у	3.05 m
m4	0.35 m
a7	3.18 m
a4	13 °
a5	102 °
l12	5.55 m
Wa3	5.23 m
b15	5.23 m
b1	2.49 m
b7	5.55 m
b4	0.99 m
h17	3.05 m
20	0 0

Imperial	
25 ft 9 in	
25 ft 9 in	
17 ft 7 in	
10 ft	
1 ft 2 in	
10 ft 5 in	
13 °	
102 °	
18 ft 3 in	
17 ft 2 in	
17 ft 2 in	
8 ft 2 in	
18 ft 3 in	
3 ft 3 in	
10 ft	
8°	

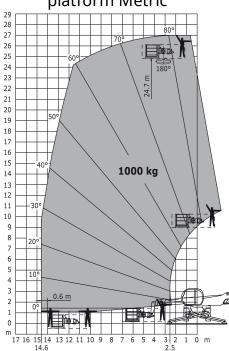
Load chart



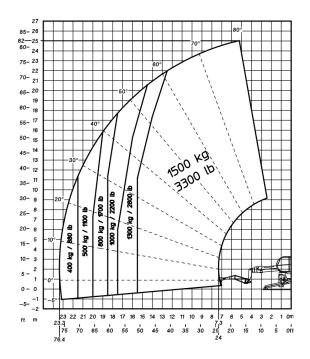
Machine on tyres with forks Metric



Rotation on lowered stabilisers with 1000 kg platform Metric



Rotation on lowered stabilisers with 1500 kg jib Metric

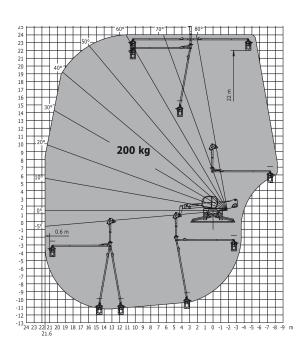


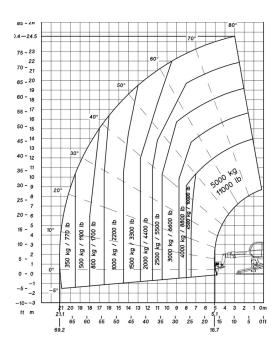
Rotation on lowered stabilisers with 3D negative Metric




Rotation on lowered stabilisers with winch 5000 kg Metric

27









Siège Social 430 rue de l'Aubinière - 44150 Ancenis Cedex - France Tel: +33(0)2 40 09 10 11 - Fax: +33 (0)2 40 09 10 97 www.manitou.com



This brochure describes versions and configuration options for Manitou products which may be fitted with different equipment. The equipment described in this brochure may be standard, optional or not available depending on version. Manitou reserves the right to change the specifications shown and described at any time and without prior warning. The manufacturer is not liable for the specifications given. For more information, contact your Manitou dealer. Non-contractual document. Product descriptions may differ from actual products. List of specifications is not comprehensive. The logos and visual identity of the company are the property of Manitou and may not be used without authorisation. All rights reserved. The photos and diagrams contained in thisbrochure are provided for information only.

MANITOU BF SA - Limited company with board of directors - Share capital: 39,547,824 euros - 857 802 508 RCS Nantes