Technical sheet:

### MRT 3050 PRIVILEGE PLUS

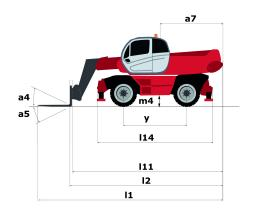


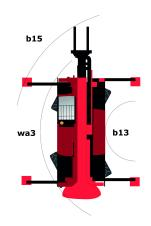


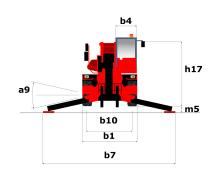
Capacities		Metric	Imperial
Max. capacity	Q	4999 kg	11021 lbs
Max. lifting height	h3	29.5 m	96 ft 9 in
Max. Reach	14	25.8 m	84 ft 8 in
Weight and dimensions			
Ground clearance	m4	0.35 m	1 ft 2 in
Vheelbase	у	3.25 m	10 ft 8 in
Length to face of forks	12	7.82 m	25 ft 8 in
Length of frame	l14	5.6 m	18 ft 4 in
Overall length (with forks)	l1	7.82 m	25 ft 8 in
Overall width	b1	2.49 m	8 ft 2 in
Overall width with stabilisers extended	b7	6.25 m	20 ft 6 in
Overall height	h17	3.05 m	10 ft
Overall cab width	b4	0.99 m	3 ft 3 in
Tilt-down angle	a5	108°	108 °
Tilt-up angle	a4	12 °	12 °
Forks length / width / section	I/e/s	1200 mm x 50 mm x 15 mm	47.244 in x 1.969 in x 0.591 in
Turret rotation		360°	360 °
Outer frame turning radius	Wa3	6.5 m	21 ft 4 in
Internal turning radius (over tyres)	b13	1.5 m	4 ft 11 in
Overall weight		21810 kg	48083 lbs
Wheels			
Tyres type		Pneumatic	Pneumatic
Steering wheels (front / rear)		2/2	2/2
Drive wheels (front / rear)		2/2	2/2
Stabilisers		212	2/2
Stabs Type		Telescopic Duplex	Telescopic Duplex
Controls with stabs		Stabs Commands Individual or Simultaneous	Stabs Commands Individual or Simultane
Engine		Stabs Commands Individual of Simultaneous	Stabs Commands Individual of Simultaneo
3		Mercedes	Mercedes
Engine brand		Stage IV / Tier 4 Final	Stage IV / Tier 4 Final
Engine norm		• .	
Engine model		OM 934 E4-5 - Stage 4 / Final Tier 4	OM 934 E4-5 - Stage 4 / Final Tier 4
I.C. Engine power rating / Power (kW)		176 Hp / 129 kW	176 Hp / 129 kW
Max. torque / Engine rotation		1500 @ 1200 tr/min 3400 - 5130 cm³	1500 @ 1200 tr/min 3400 - 313.05 in <sup>3</sup>
Number of cylinders - Capacity of cylinders			
Injection		engine Injection direct	engine Injection direct
Engine cooling system		Water	Water
Number of batteries		2	2
Battery / Batteries capacity		12 V / 120 A	12 V / 120 A
Drawbar pull (Laden)		9500 daN	9500 daN
Transmission			
Transmission type		Hydrostatic	Hydrostatic
Number of gears (forward / reverse)		2/2	2/2
Max. travel speed (may vary according to applicable regulations)		40 km/h	24.9 mph
Parking brake		Automatic Negative Hand-brake	Automatic Negative Hand-brake
Service brake		Hydraulic	Hydraulic
Hydraulics			
Hydraulic pump type		Variable pump	Variable pump
Hydraulic flow		180 l/min	180 l/min
Hydraulic Pressure		350 Bar	24 PSI
Tank capacities			
Engine oil		290	63.79 gal
Hydraulic oil		290	63.79 gal
Fuel tank		290	63.79 gal
Diesel Exhaust fluid (AdBlue® type)		57 l	12.54 gal
Noise and vibration			
Noise at driving position (LpA)		79.7 dB(A)	79.7 dB(A)
Noise to environment (LwA)		108 dB(A)	108 dB(A)
Vibration to whole hand/arm		< 2.50 m/s²	< 2.50 m/s <sup>2</sup>
Miscellaneous			
Controls		2 Joysticks	2 Joysticks

Miscellaneous		
Safety cabin homologation	Cab ROPS - FOPS Level 2	Cab ROPS - FOPS Level 2
Attachment recognition system (E-Reco)	Standard	Standard

### **Dimensional drawing**





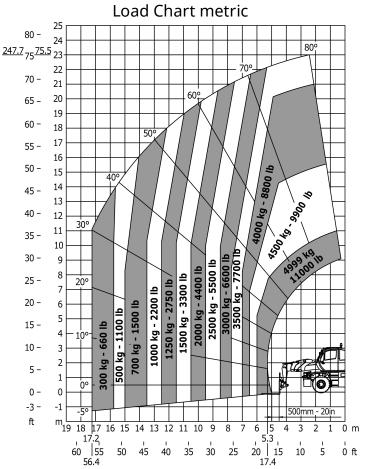


	Other data
	Overall length (with forks)
	Length to face of forks
	Length of frame
	Wheelbase
	Ground clearance
	Tilt-up angle
	Tilt-down angle
	Outer frame turning radius
	Outer turning radius (with forks)
	Overall width
	Overall width with stabilisers extended
	Overall cab width
	Overall height
	Frame Levelling Corrector

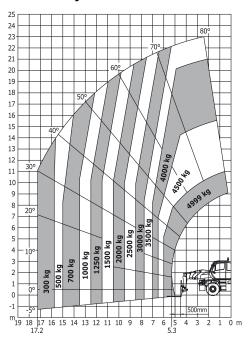
	Metric
l1	7.82 m
12	7.82 m
l14	5.6 m
У	3.25 m
m4	0.35 m
a4	12°
a5	108 °
Wa3	6.5 m
b15	6.5 m
b1	2.49 m
b7	6.25 m
b4	0.99 m
h17	3.05 m
a9	7.4°

Imperial
25 ft 8 in
25 ft 8 in
18 ft 4 in
10 ft 8 in
1 ft 2 in
12 °
108 °
21 ft 4 in
21 ft 4 in
8 ft 2 in
20 ft 6 in
3 ft 3 in
10 ft
7.4 °

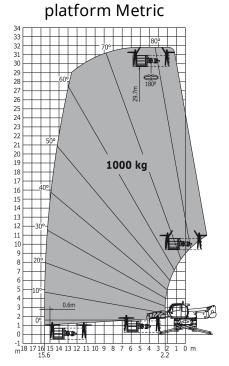
#### Load chart



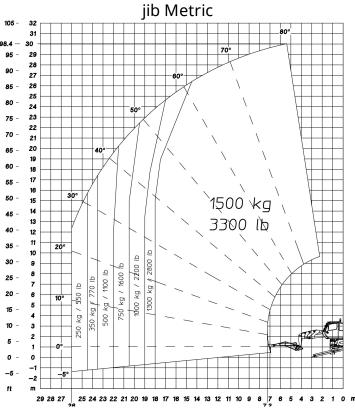
#### Machine on tyres with forks Metric



Rotation on lowered stabilisers with 1000 kg

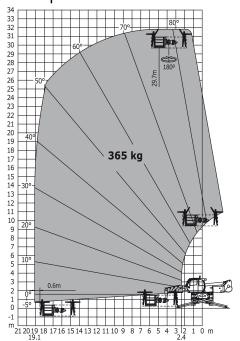


Rotation on lowered stabilisers with 1500 kg

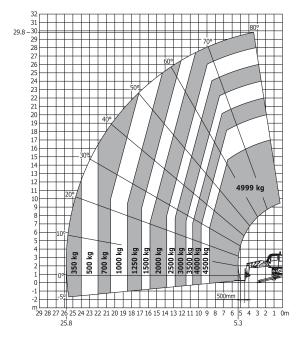




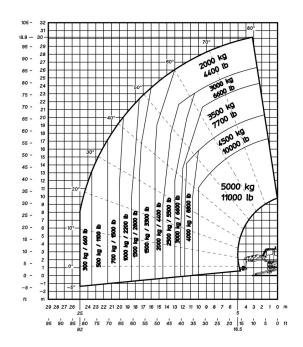
## Rotation on lowered stabilisers with 365 kg platform Metric




# Rotation on lowered stabilisers with forks Metric



Rotation on lowered stabilisers with winch 5000 kg Metric







Siège Social 430 rue de l'Aubinière - 44150 Ancenis Cedex - France Tel: +33(0)2 40 09 10 11 - Fax: +33 (0)2 40 09 10 97 www.manitou.com



This brochure describes versions and configuration options for Manitou products which may be fitted with different equipment. The equipment described in this brochure may be standard, optional or not available depending on version. Manitou reserves the right to change the specifications shown and described at any time and without prior warning. The manufacturer is not liable for the specifications given. For more information, contact your Manitou dealer. Non-contractual document. Product descriptions may differ from actual products. List of specifications is not comprehensive. The logos and visual identity of the company are the property of Manitou and may not be used without authorisation. All rights reserved. The photos and diagrams contained in thisbrochure are provided for information only.

MANITOU BF SA - Limited company with board of directors - Share capital: 39,547,824 euros - 857 802 508 RCS Nantes